FROM FARM TO TABLE : A LIGHT TRIP OF ORGANIC SESAMES IN MEINONG





UE4B	Vicky	Lee	李芷軒
UE4B	Alice	Lin	林昱綺
UE4B	Vicky	Chen	陳巧馨
UE4B	Elaine	Hsieh	謝依琳
UE4B	Iris	Liang	梁瑜倩
UE4B	Katie	Wang	汪凱心

Outline

1. Observe Community Resources

2. Plan Itinerary

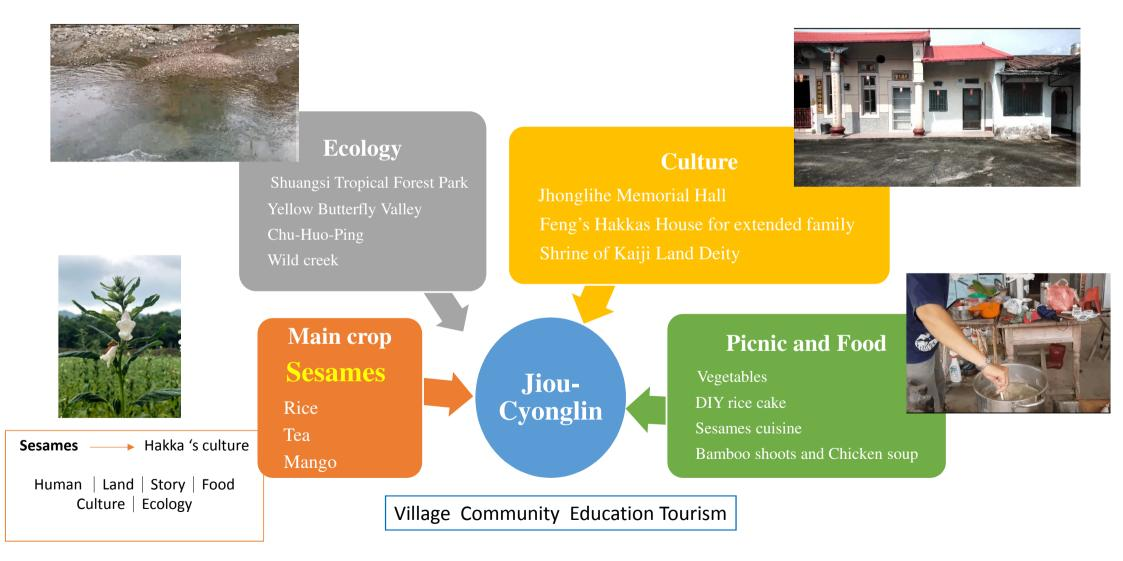
✓ Concept of the itinerary✓ Content of the itinerary

3. Promotion

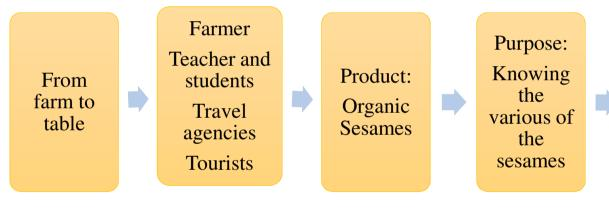
- \checkmark Social medias
- ✓ DMs
- \checkmark Check-in props
- 4. Reflection



Observe Community Resources



Concept of the planning





The

field



Time	Content of the itinerary		
Morning	Shadow Kitchen		
	Shrine of Kaiji Land Deity		
	Feng's Hakkas House for extended family		
	Harvest Sesames at Sesames Garden		
Noon	Chu – Huo – Ping noon		
Afternoon	Back to Shadow Kitchen		

Shadow Kitchen

✓ Assembling place

- \checkmark Introducing the norm in the field
- \checkmark Taking the truck to attractions













- Shrine of Kaiji Land Deity
- ✓ Praying
- ✓ Farming harvest
- ✓ Appreciating
- \checkmark Connecting to the land



• Feng's Hakkas House for extended family

 \checkmark Learn and experience Hakka's culture



Harvest Sesames at Sesames Field

Picking

- The stem and pods have turned from green to yellow.
- There are no leaves on the stems.
- Pods have spilt.

Erecting

- Bind the sesames.
- Gather four bunches of sesames and erect them like a pyramid.

Screening

• We need to screen out the impurity from the sesames and classify the sesames with an air blower

Vashing

Put the sesames into the net and place a large bucket under the net.

Knocking

• Knock them out from the dried bunches of sesames and gather them in the bucket.

Drying

• Put the sesames evenly under the sun until the water is clean.

Chu – Huo – Ping

Enjoy cooking from farm to table



Picnic

- ✓ Firewood gathering
- ✓ Vegetables picking
- ✓ Cooking by yourself

Bamboo rice



Jackfruit





Wash vegetables

Back to Shadow Kitchen







Sesames filling

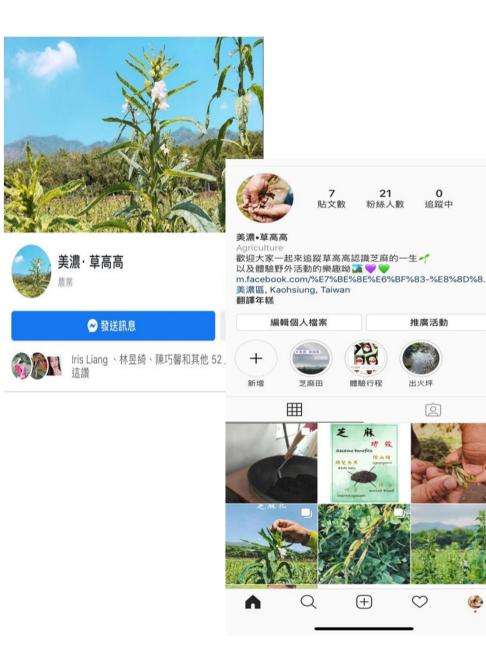
 \boldsymbol{Mold}

DIY traditional turtle –shaped rice cake



Promotion (social media)

Web	Link	QR Code
f	https://reurl.cc/4gYnZX	
	https://reurl.cc/9z0a28	
	https://youtu.be/ITnm51I7rHI	



Promotion (social media)

- Professional knowledge
 Sesames benefits
 The six steps of picking the sesames
- Friendly farmer Mr. Wenxiang Wen
- Organic farming
- Itinerary

Promotion (DM)









HRIENDLY SESAME **HIGHER GRASS**

7:50 Depart from Wenzao

9:00 Arrive Meinong - Shadow Kitchen

9:30 Shrine of Kaiji Land Deity/Feng's Hakkas House for extended family

Meinong farmers often hold a ceremony to worship the land and pray for crops harvest before the annual cultivation. Through this ritual, farmers expect a good harvest for their crops. A visit to the precious Hakka culture heritage-Feng's Hakkas House for extended family.

10:00-11:00 Harvest sesame at Sesame Garden

Experience the fun of sesame harvest and learn about the cultivation process of sesame, various plants and wild vegetables around the garden.

11:00-12:00 Jhonglihe Memorial Hall/Shuangsi Tropical Forest Park and Jiou-Cyonglin Canal + + + + +

Enter the world of Hakka literature. Visit the origin of JhongLiHe's inspiration. Explore the mystery of tropical forest and canal.+ + + + + + + + +

12:00-14:30 Lunch at Chu-Huo-Ping

+ Arrive at the old house of Wen's Family. Gather firewood + and pick fruits from the trees and then start fire to cook lunch by yourself.Enjoy the cooking process from farm to table.

14:30-16:30 Experiential activity at Shadow Kitchen

Experience the process of making sesame sauce and make traditional turtle-shaped rice cake with sesame filling

16:30 -17:30 Back to Wenzao

+DATE:+





Fan page

Instagram Facebook official account





Promotion (check-in props)

 \checkmark People can take pictures in tourist attractions



QQ& check-in board



Sesames garden







- Harmonious Coexistence Between human and nature
- The efforts of farmers



- Far from the madding crowd
- Learn to know organic farming
- Full and interesting itinerary
- (culture and nature)
- Interact with local farmer

Thanks for listening

