
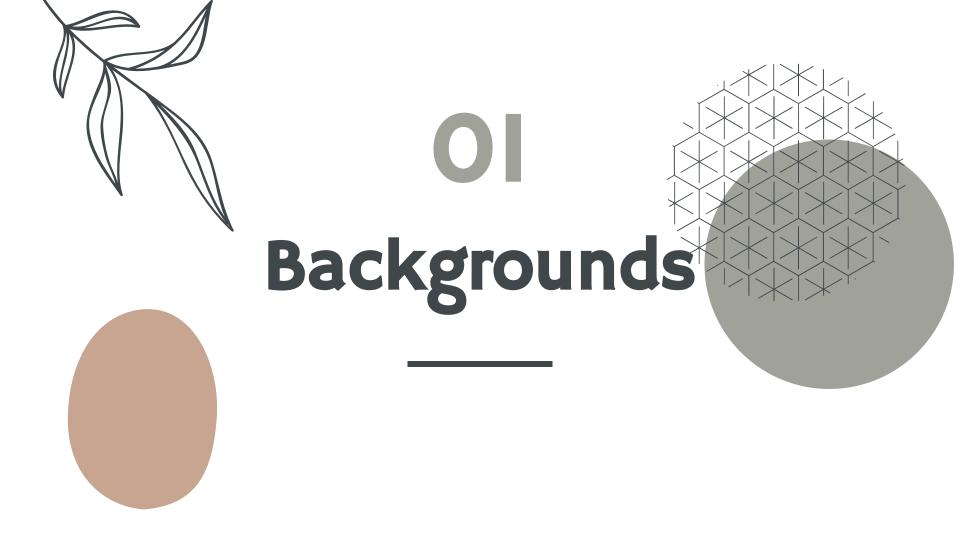
Falling In Love With Teaching Kids

UE4B 1107200065 Hannah 徐子涵 UE4B 1107200083 Abby 葉姿慧

Advisor:郭雅惠

Presentation Outline





Why do most elementary students dislike English lessons?

z

Ŝ.

Ahhh ...



Motivation


02

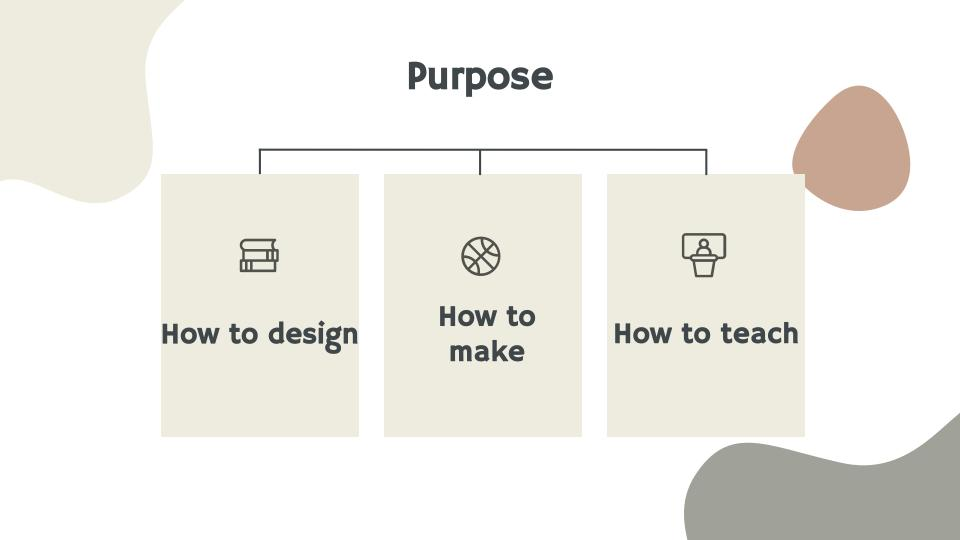




Purpose

03







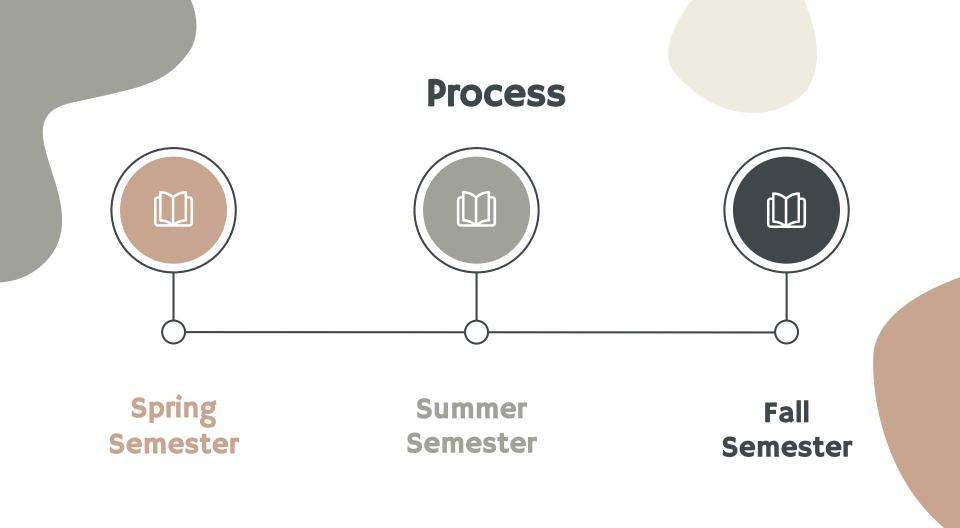




Process











05 Results





Flash cards







Materials

Pencils
Paintings
A4 baby bottle papers
Folder

References:

https://www.pngwing.com/en/free-png-dhrzw https://freesvg.org/lemmling-cartoon-bear https://www.freepik.com/premium-vector/cute-white-catcartoon-isolated-white 12371308. https://graphicriver.net/item/cartoon-dog-pointer/24478386 https://www.iconspng.com/image/150376/cartoonhttps://www.vectorstock.com/royalty-free-vector/frog-cuteanimal-sitting-cartoon-vector-19752331 https://www.123rf.com/stock-photo/gift_cartoon.html https://lovepik.com/image-450013302/cute-koala-cartoonvector.html https://www.pngkit.com/view/u2w7t4i1y3g8g8t4 vectorillustration-of-mengjia-longshan-temple-wanhua-taiwan/ https://www.shutterstock.com/zh-Hant/search/x+ray+cartoon https://www.shutterstock.com/zh-Hant/image-vector/newyear-calendar-cartoon-vector-illustration-739725730

Why Do We Want To Make 26 Alphabet English Flash Cards?

Teaching Game

Ages 7 To Adult Less than 26 Players Time: 10 minutes If you cannot make a sentence for more than ten minutes, you will not be able to score. Game Material: 26 Alphabet English Flash card


How to Play: **Randomly hand out character cards** to students, and the teacher yells out four letters at random. Those who get the letter cards yelled out by the teacher must create a sentence that with those four letters within the specified time. (Can mix Chinese and English)





Lesson Planning

Monday	Tuesday	Wednesday	
08:10 Introduction	08:10 Review Alphabet	08:10 Review song	
08:20 Grouping	08:20 Speaking time	08:40 Review sentences	
08:35 Make name tag	08:40 Song teaching	09:10 Group 1 sharing	
09:10 Self-introduction	09:10 Group's games	09:20 Group 2 sharing	
09:30 Know each one	09:30 Sentences teaching	09:30 Group 3 sharing	
10:10 Alphabet teaching	10:10 Share favorite	10:10 Results announceme	nt



Conclusion


References

https://kknews.cc/baby/g8z2rpy.amp

https://icon-library.com/icon/boring-icon-21.html

https://www.iconfinder.com/icons/2200721/difficult_difficulty_speech_talking_icon

https://www.iconfinder.com/icons/3215930/lazy_relax_student_icon





Thank you!